

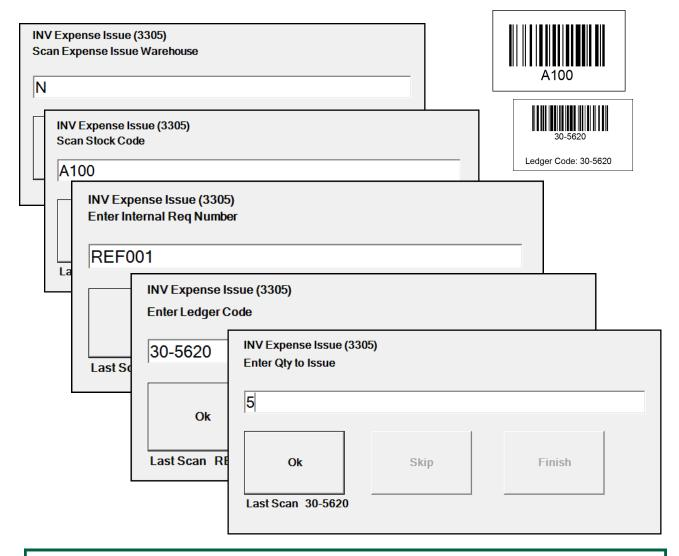
TRANSACTION POSTING BACKFLUSH



Backflush Stock for a SYSPRO Warehouse Scan, Validate and Post in one easy Step

Scan or enter only the data you need, in the sequence you require.

The post to SYSPRO is done automatically as soon as the last piece of information is scanned.



Block 6 Bentley Office Park, 67 Wessels Road, Rivonia, 2128 info@afrisoft.biz www.afrisoft.biz

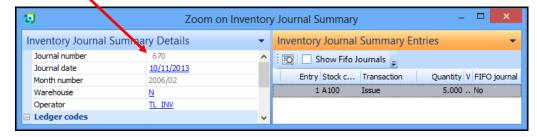
TEL: +2711 803 5854

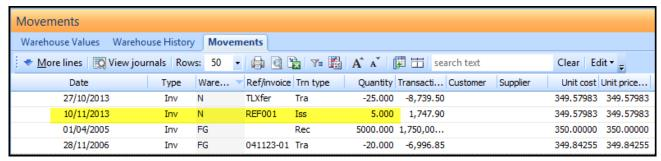
Afrisoft africa

TRANSACTION POSTING BACKFLUSH

Business Object User Journal Key Data Message INVTME Admin 00670 Enter Qty to Issue: 5; Enter Ledger Code: 30-5620; Enter Internal Req Number: REF001; Scan Stock Code: A100; Scan Expense Issue Warehouse: N Post successful

Matching SYSPRO transaction record





Need to do things a little differently—No problem!

Do you find that you need just a little more flexibility than a basic, vanilla setup. Well, EazyScan allows you to handle any number of additional fields and logic before posting. Some examples are below:

- Do you want to default the ledger code
- No Ledger Code barcodes-use a drop down
- Pass any data you require as a Syspro Reference
- If there is further data you need to log, please see our Logging Additional Data brochure

Interested in Other Transactions

See our other brochures for details of some of our other supported transactions. The most common are below but this list is not exhaustive:

- Bin To Bin Movements
- Warehouse Transfers
- Inventory Adjustments
- Product Receipts
- Job Issues
- Job Receipts
- Expense Issues

Afrisoft

2013-11-10