

TransLutionTM Software EazyTouch







Tailored to how you work, not the other way around.

Use EazyTouch to Save Money & Enhance the User Experience

TransLution EazyTouch screens are configured to include only those operations relevant to each process, including buttons to print labels, view picking orders or stock count data, or reveal production instructions.

Do you need to:

- Capture data on an industrial touch-screen PC to support production workflow?
- Interface with weighing devices or a barcode scanner during production?
- Use "ruggedized" tablet PCs in the warehouse, loading dock or factory floor?
- Provide your operators with big buttons on screens that are easy to use?
- Print labels during production?
- Integrate production data and other stock movements with SYSPRO software?

A touch-screen device with TransLution EazyTouch may be the answer to these problems.

Enhanced SYSPRO Integration

With EazyTouch you can select a number of SYSPRO software integration transactions from our extensive list of supported functions. You can configure EazyTouch to post specialized information captured on the scanner into SYSPRO:

- Lot Numbers
- Serial Numbers
- General Ledger Codes
- · Additional References and Notations
- Any additional data fields supported by SYSPRO







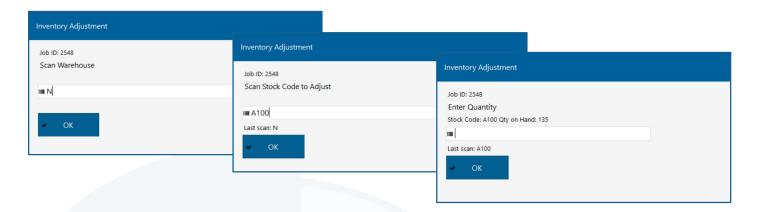


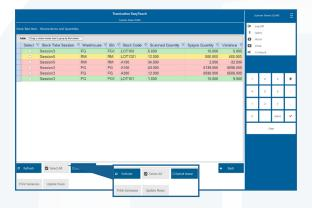
TRANSLUTION EAZYTOUCH ADVANCED FEATURES AND FUNCTIONALITY

Scanning Functionality

TransLution EazyTouch, at its most simple level, can be used to perform the same scanning functions as TransLution EazyScan. Because we have much more screen space on a PC, EazyTouch offers many other features in addition to the basic scanning functionality. Some of these are described below.

The first example is an inventory adjustment which works in the same way on both EazyScan and EazyTouch.



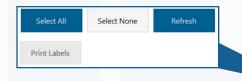


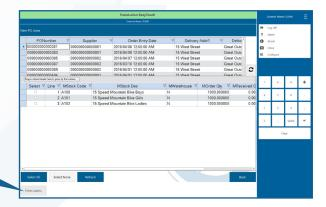
Reviewing Before Posting Results to SYSPRO

This example compares stock count from TransLution against SYSPRO inventory for verification prior to posting. You can change the data and post it to SYSPRO, or simply review the results.

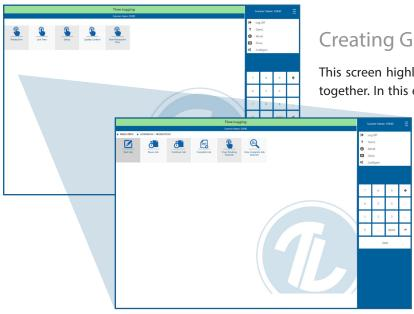
Printing Barcode Labels

This screen shows the line items in a specific order. Here users can print barcode labels for line items as they are received.







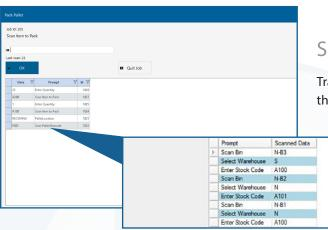


Creating Grouped User Functions

This screen highlights how functions in TransLution can be grouped together. In this example the WMS button allows the user to view all

the Warehouse Management Systems features and functionality.

The second screen shows the features that are grouped under the WMS function. Once selected, the user can access all warehouse management functions.

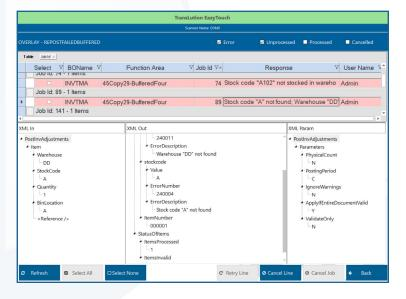


Show a Grid of History

TransLution displays a history of previous scans, so the user can view the steps in the scanning process.

Integrating to SYSPRO

TransLution posts the data it captures from the shop floor to SYSPRO in real-time. This screen shows users any errors that occurred during integration. Users can then select to repost lines or cancel lines.



TRANSLUTION ROADMAP

Integration

Leverage existing SYSPRO and inventory software investments: use TransLution to seamlessly integrate information captured on the production floor and in the warehouse with your existing system. TransLution supports multiple devices such as wireless barcode scanners, touchscreen PCs and tablet PCs, and delivers data captured directly into the accounting world of SYSPRO.

Data Analysis & Reporting

TransLution EazyQuery searches internal and external databases and presents information in customized views on-screen, with drill-down, print, and export to spreadsheet capabilities. EazyQuery further improves efficiency by automating processing, publishing and distributing query reports on a schedule for both internal and external users.

Shop Floor Integration

TransLution does not only integrate seamlessly to your ERP and other business systems, we also offer many options to integrate to shop floor equipment including scales and various IoT devices. This allows you to combine shop floor process data with your inventory data.

TRANSLUTION CLIENTS

TransLution Android

TransLution Android uses hand-held scanners, phones or tablets to provide instant availability of process information, offering maximum control, increased information accuracy, traceability, reporting and improved decision making.

TransLution Windows

TransLution Windows runs on a standard PC or touchscreen where screens are configured to include only those operations relevant to each process, including buttons to print labels, view picking orders, stock count data, or reveal production instructions.

TRANSLUTION CUSTOMERS

TransLution Software is an authorized SYSPRO System Integrator Development Partner servicing over 350 companies, and supporting over 3600 mobile devices across multiple industry sectors:















North America

TransLution Software LLC Tanyard Oaks Office Park, Suite 901B 327 Dahlonega Street, Cumming, GA 30040

Africa

TransLution Software (Pty) Ltd Johannesburg, South Africa

Email: info@translutionsoftware.com | Website: www.translutionsoftware.com

Australia

BJM Business Solutions Pty Ltd Victoria, Australia www.bjmbusiness.com

United Kingdom

NexSys Solutions Limited Manchester, United Kingdom www.nexsys.co.uk

Europe

Brainsys BV Rotterdam, Netherlands www.brainsys.nl







